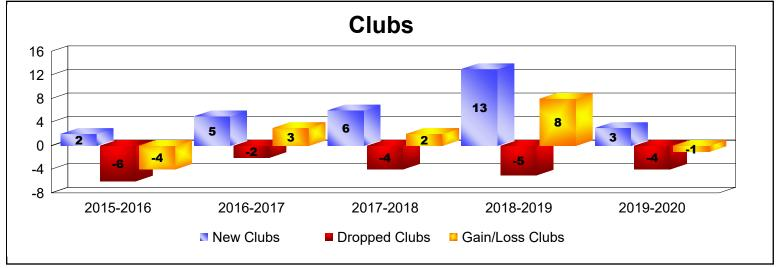
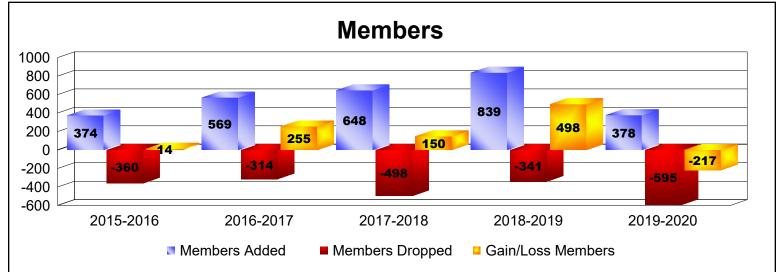
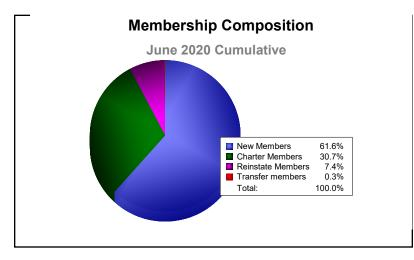
District 318 C

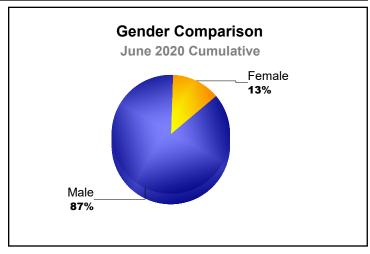
As of June 2020 Cumulative

Year	New Clubs	Dropped Clubs	Gain/ Loss Clubs	New Members	Charter Members	Reinstate Members	Transfer Members	Total Member Added	Total Members Dropped	Gain/ Loss Members
2015-2016	2	-6	-4	247	110	12	5	374	-360	14
2016-2017	5	-2	3	323	177	59	10	569	-314	255
2017-2018	6	-4	2	428	184	30	6	648	-498	150
2018-2019	13	-5	8	456	346	36	1	839	-341	498
2019-2020	3	-4	-1	233	116	28	1	378	-595	-217
Average	6	-4	2	337	187	33	5	562	-422	140









MBR0065 Page 1 of 1 7/7/2020 3:43:18AM